
V-Series IrisX User Panels - Pushbutton

Eclipse HX Matrix Systems



V-Series IrisX Pushbutton Family

Key Features and Benefits

- Individual key menus help ease of use and assignment
- Vertical font display option
- TFT displays for quick and easy key differentiation
- Individual up/down audio level controls for personal mixes
- Fast key assign from pre-defined scroll lists or using numeric pad
- Optional repositioning of Reply key
- Optional additional Reply key for busy positions
- International 10-character alphanumeric fonts: Cyrillic, Hangul, Kanji, Katakana and Arabic
- Digital Signal Processing (DSP) for audio routing, Dynamics, IFB routing and local loudspeaker dimming
- Built-in Interfaces: Matrix (direct connect), Matrix (Ethernet/IP), GPIO, Aux Audio, 2nd Headset
- Multi-channel Matrix Connections: Direct connect (1 main + 2 aux), IP (3 channels)
- "Listen Again" function to replay calls up to 5-min

The V-Series IrisX[™] Pushbutton Color Panels are user control panels that operate in conjunction with the Eclipse[®] HX Digital Matrix Systems.

Description

The V-Series IrisX Pushbutton panels are user control panels that operate in conjunction with the Eclipse HX Digital Matrix Systems. Pushbutton panels feature one a display window per key. For each key, a red tally light indicates Talk only, green indicates Listen only and amber is for both Talk and Listen. A special mode provides dual Talk/Listen with a latchable Listen and momentary Talk on one button.

With IrisX panel's IP capability, users can connect via AES67 or with Clear-Com's AoIP I.V. as well as connecting locally via 4-wire connection. Core protocol. Using an E-IPA-HX card, users can deploy up to 64 panels in an AES67-based network. IrisX panels also have a dual NIC connection which allows for seamless communication, even if the primary IP network fails.

Display

All V-Series IrisX panels have international alpha-numerical, 10-character, TFT displays, providing high-contrast key labels and information. The TFT liquid-crystal displays have a high level of brightness and increase in resolution, with a typical NIT level of 500. All Eclipse HX compatible V-Series IrisX panels include a vertical font option for vertical mount applications.

Functionality

There are three basic types of Pushbutton panels: 1RU (12-key), 2RU (24-key) and Expansion (12-key). Each key has associated up/down audio level control buttons. A menu button gives the user access (if allowed) to make changes to the panel functions, system assignment and set ups. A shift key gives access to up to 8 additional pages. Panels include rear audio connections for external audio with options, hot mix out and GPIO's for footswitches and push-to-talk keying.

Advance Digital Signal Processing (DSP) allows for centralized changes to audio routing and processing in the panel.



V-Series IrisX User Panels - Pushbutton

Eclipse HX Matrix Systems

Order Codes

VI-PNLB-24P-X4: 24 Key, Pushbutton, 4 pin XLR-Male Headset, 2RU

VI-PNLB-24P-X5: 24 Key, Pushbutton, 5 pin XLR-Female Headset, 2RU

VI-PNLB-24P-X7: 24 Key, Pushbutton, 7 pin XLR-Male Headset, 2RU

VI-PNLB-12P-X4: 12 Key, Pushbutton, 4 pin XLR-Male Headset, 1RU

VI-PNLB-12P-X5: 12 Key, Pushbutton, 5 pin XLR-female Headset, 1RU

VI-PNLB-12P-X7: 12 Key, Pushbutton, 7 pin XLR-Male Headset, 1RU

VI-EXPB-12P: 16 Key, Pushbutton, 1RU

VI-PNLB-32L-X4: 32 Key, Lever, 4 pin XLR-Male Headset, 2RU

Panel Type

The 1 Rack Unit (1RU) panel comes with 12 configurable pushbuttons and 24 up/down level buttons.

The 2 Rack Unit (2RU) panel comes with 24 configurable pushbuttons and 48 up/down level control buttons. The 2RU panel is offered with an additional dial keypad which allows telephone dialing and quick access to menus.

The 1 Rack Unit (1RU) Expansion panel is used to increase the number of Talk/Listen paths for a user. The 1RU expansion panel has 12 pairs of up/down level controls. Up to eight extension panels can be added to each host key-panel and can be placed up to 16ft (5m) away.

V-Series IrisX Connectivity Options

AoIP (AES67) connectivity back to the E-IPA card, offering low latency uncompressed 20 kHz audio over a LAN or VLAN connection.



IVC (G.722) connectivity back to an IVC-32 or E-IPA card, offering low data rate compressed audio over LAN, WAN, or Internet connection.



MVX (Analog) connectivity back to the MVX card, offering analog 4-wire audio over dedicated CAT5 cabling.



Note: IrisX extension panels can only be used with IrisX Panels. Extension panels designed for V-Series and V-Series Iris are unable to connect to the new suite of IrisX panels.



V-Series IrisX User Panels - Pushbutton

Eclipse HX Matrix Systems

Technical Specifications

Front Panel Controls & Connectors

Talk/Listen Switches: 12 (1RU) or 24 (2RU) Answer Back Switch: Configurable (None, 1 or 2) Volume Controls: 2 (Main and Aux) Headset Connector: 1 (XLR-4M, XLR-5F, XLR-7M) Panel Mic Connector: 1 (3-pin)

Rear Panel Connectors

GPIO: DB-25F Matrix: RJ45 (single-channel) Matrix (IP): RJ45 (multi-channel) Auxiliary Audio: DB-25M Expansion Panel: RJ45 DC Power: 4-pin DIN (with locking sleeve) Physical LAN: 2x 100/1000BASE-T Full-Duplex Ethernet (100 used for IVC, 1000 used for AoIP)

Back Panels

Headset Audio

Earphone Impedance: From 32Ω **Output Power:** 75mW into 50Ω for <1% distortion

Loudspeaker Audio

Frequency Response: 40Hz-20kHz +/- 3dB

Panel Microphone Input

Type: Electret **Level:** 40-70dBu **Impedance:** 1700Ω +/- 10%

Headset Microphone Input

Type: Dynamic or Electret Level: -40 – 0dBu Main Power Supply (External) Voltage: 100/240V AC +/- 10% Frequency: 50 - 60Hz Power: 60W maximum

Environmental

Operating: +32° - +113° F (0° - +45° C) **Storage:** +32° - +150° F (0° - +70° C) **Humidity:** Between 20% and 90%, Non-Condensing

Dimensions

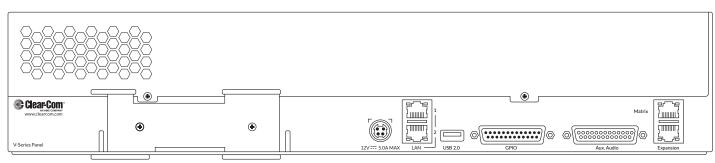
19 x 1.76 x 6.84in (WxHxD) (483 x 44 x 174mm)

Weight

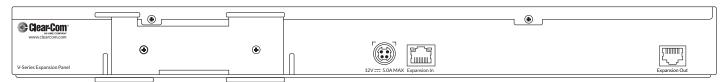
4.2lbs (1.92kg)



1RU V-Series IrisX Back Panel



2RU V-Series IrisX Back Panel



V-Series IrisX Expansion Back Panel

mber/



www.clearcom.com

© 2022 Clear-Com LLC. All rights reserved. Eclipse HX, Clear-Com, and the Clear-Com logo are registered trademarks of Clear-Com LLC. Notice About Specifications | While Clear-Com makes every attempt to maintain the accuracy of the information contained in its documentation, that information is subject to change without notice. Performance specifications included in this document are design-center specifications and are include for customer guidance and to facilitate system installation. Actual operating performance may vary.

WARNING: Cancer and Reproductive Harm - www.p65warnings.ca.gov