# **FSE-TCVR-50-IP Transceiver**

FreeSpeak Edge 5 GHz Wireless Solutions



### **Key Features and Benefits**

#### **Transceiver**

- LED status indicators on top and bottom of transceiver
- External omnidirectional antennas for the transceiver
- Supports up to 200 beltpacks on a single system (see Capacity Chart for details)
- Dual redundant radios per beltpack and transceiver
- Separate radios for RF and radar scanning
- Wall-mount plate
- Microphone stand mounts (metric and imperial threads)
- Tripod spigot mount

### Connectivity

- Functions with FreeSpeak Edge base, Arcadia Central Station, and E-IPA-HX cards
- Supports 10 FreeSpeak Edge beltpacks per transceiver
- Supports up to 64 transceivers on an Eclipse HX matrix system with 64 port E-IPA-HX card
- Robust radio link works in high multipath or reflective environments
- Wi-Fi coexistence
- Standalone mode for site survey and demo
- AES256 shared key encryption
- Dual network connections
- etherCON RJ45 network connection
- High speed SFP fiber cage
- Power-over-Ethernet (PoE) up to 330ft (100m)
- Daisy-chaining up to three locally powered transceivers

### Mechanical

• IP53 rating for wet and dusty conditions

FreeSpeak Edge<sup>®</sup> is a multi-channel, duplex digital wireless intercom system operating in the 5 GHz band and is part of the FreeSpeak<sup>®</sup> family of products.

## Description

The FSE-TCVR-50-IP is an active IP transceiver antenna for the FreeSpeak Edge wireless system. The transceiver delivers duplex communications from the Eclipse® HX matrix system via the E-IPA-HX interface card to the FreeSpeak Edge beltpacks. Each transceiver can support up to ten FSE-BP50 beltpacks. When supported with an E-IPA-HX card with 64 licensed ports, up to 64 FreeSpeak Edge beltpacks and 64 transceivers can be deployed with one Eclipse HX matrix system.

## Operation

The FSE-TCVR-50-IP allows transceivers and beltpacks to be placed anywhere there is an AES67 IP network connection. The FSE-TCVR-50-IP connects to the E-IPA-HX card via copper or fiber over an AES67 compliant network switch. Transceivers can be connected by copper (etherCON RJ45) or fiber (high speed SFP cage).

#### Power

The FSE-TCVR-50-IP can be powered from a Power-over-Ethernet (PoE) switch, or locally via supplied external power supply.

### Design

The FSE-TCVR-50-IP is IP53 rated for water and dust resistance. The transceiver has a mount for wall, microphone stand or tripod spigot. The wall mounting bracket enables easy installation and removal. Multi-color status lights are visible from either mounting orientations.



# **FSE-TCVR-50-IP Transceiver**

### FreeSpeak Edge 5 GHz Wireless Solutions

# **Technical Specifications**

Frequency Spectrum: 5170-5875MHz (20MHz channels set by country) Output Power: Adjustable from 1-24dBm (Maximum output power is

determined by selected channel and country)

Modulation: OFDM Antennas: 3dB Omni Antenna Connector: RP-TNC

#### **Power Supply**

Input Voltage: 100 to 240 V AC (50 - 60 Hz)

Output Voltage: 12V @ 5A (60W)

MTBF (min.): 300,000 Hours (Calculated Hours At 25°C by Telcordia

SR-332)

#### **Environmental**

IP53 water and dust resistance Operating: 32 to 113°F (0 to 45°C) Storage: 86 to 158°F (30 to 70°C) Humidity: 20-90% Non-Condensing

#### **Coverage Distance**

Line of Sight Outdoors: 500-750 feet (160-230 meters)

**Indoors:** 250-350 feet (80 – 107 meters) Reflective surfaces will increase distance

#### **Dimensions**

 $\textbf{With Transceiver Mount Bracket:}\ 7.60 \times 8.25 \times 4.12 in\ (WxHxD)$ 

(193.04 x 209.6 x 104.65mm)

Without Transceiver Mount Bracket: 7.60 x 8.25 x 3.37in (WxHxD)

(193.04 x 209.6 x 85.6mm)

Transceiver Mount Bracket: 4.26 x 4.51 x 0.75in (WxHxD)

(108.27 x 114.62 x 19.05mm)

Distance Between Vertical Screw Holes: 3.5in (88.9mm) Distance Between Horizontal Screw Holes: 3in (76.2mm)

#### Weight

With Transceiver Mount Bracket: 2.527lbs (1.15kg)
Without Transceiver Mount Bracket: 2.252lbs (1.02kg)

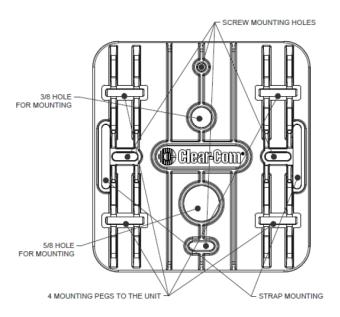
#### Regulatory

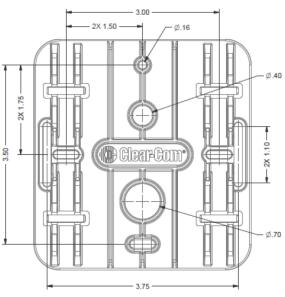
Regulatory Model: 1408 FCC ID: BYM1408

## **Capacity Chart**

	Max Beltpacks	Max TCVRs	Max BPs per TCVR
FreeSpeak Edge Base	16	6 (IP)	10 (IP)
Arcadia Central Station	64	32 (IP)	10 (IP)
Eclipse HX (via E-IPA Cards)	192 Delta 200 Median/Omega	192 Delta (IP) 256 Median (IP) 320 Omega (IP)	10 (IP)

<sup>\*</sup>Note: Each E-IPA Card can support up to 64 BPs and 64 TCVRs (IP)

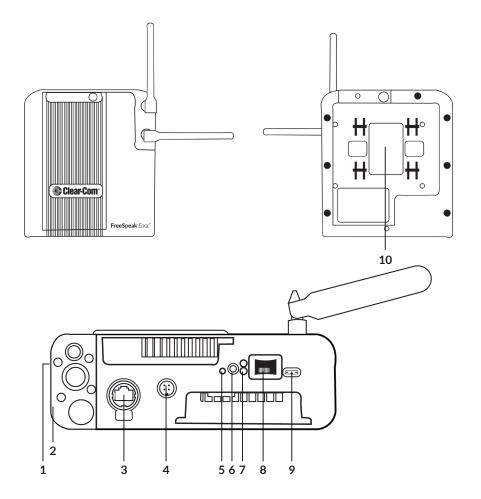






# **FSE-TCVR-50-IP Transceiver**

FreeSpeak Edge 5 GHz Wireless Solutions



# Legend

- 1. Mic stand mounts
- 2. Spigot mount
- 3. RJ45 network connector (PoE is available on this switch)
- 4. Local DC power (if not PoE)
- 5. Power LED
- 6. Mode button
- 7. Status LEDs
- 8. 1G SFP (supports fiber or copper modules)
- 9. USB C (use for upgrade, diagnostics and power)
- 10. Mounting Bracket

# **Order Codes**

FSE-TCVR-50-IP-APAC

FSE-TCVR-50-IP-AU

FSE-TCVR-50-IP-CA

FSE-TCVR-50-IP-CN

FSE-TCVR-50-IP-EU

FSE-TCVR-50-IP-J

FSE-TCVR-50-IP-KR

FSE-TCVR-50-IP-PH

FSE-TCVR-50-IP-US

SFP-SMFO-1G-SX (Single Mode)

SFP-MMFO-1G-LX (Multi-Mode)

FreeSpeak Edge Transceiver Spare Parts

272G292: Front Slide in Cover

272G293: Rear Outer Cover

272G294: Mic Stand Mount Cover

413G009: Spigot Mount Nut

450G051:Fiber & USB C Connectors

Rubber Cover

450G052: ETHERCON & PWR Connector

**Rubber Cover** 

101G064: External Antenna

272G311: Wall Mount Bracket

272G290: Front Housing

272G291: Rear Housing

115G571: Antenna Cable Assembly

# **Order Codes**

### **SFP Parts**

Includes:

(1) External PSU (PSU-EXT-002)

(1) Wall Mounting Kit (272G311)

**Optional Parts:** 

SFP-MMFO-1G-SX: Multi-mode LAN SFP

SFP-SMFO-1G-LX: Single-mode LAN SFP

SFP-RJ45-1G: RJ45 LAN SFP